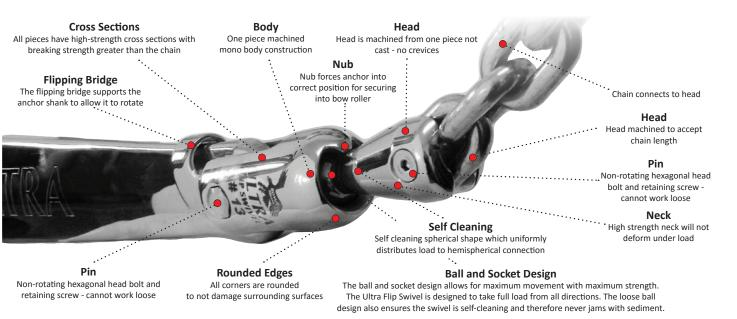
ULTRA Ultra Flip Swivel



Overview

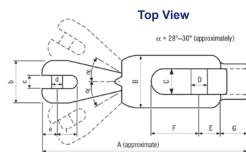
The Ultra Swivel is a uniquely fabricated anchor swivel, connecting the chain and anchor without the need of additional shackles. Fabricated from 316 stainless steel and hand polished for stunning presentation on the bow, the Ultra Swivel is uniquely strong, slimline and does not require any locking pins or safety wires.

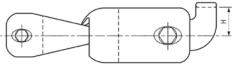
The breaking strength of the swivel is typically higher than the chain connected and allows 30 degree rotation with complete 360 degree swivel. The Ultra Swivel is fabricated with a unique flipping nub; assisting to recover the anchor right-way up onto the bow roller. This flipping nub, combined with the Ultra Swivel's rotation and complete 360 degree swivel ability, ensures setting and recovering your anchor is an easier and safer task.

Hexagonal head locking bolts prevent the need for additional grub screws to secure the swivel pins. Every Ultra Swivel has the breaking strength listed on the rear of its one piece body.

Supplied with a standard three year warranty the Ultra Swivel incorporates unique design features and advantages, making it the world's most advanced anchor swivel.







Side View

TYPE #	CHAIN DIAMETER		WHOLE LENGTH APPROXIMATELY A	chain part dimensions b∗c∗d×e×f	ANCHOR PART DIMENSIONS B×C+D×E+F	FLIPPING BRIDGE DIMENSIONS G+H	BREAKING LOAD (*)		MAXIMUM ANCHOR WEIGHT
	mm	inch	mm	mm	mm	mm	kN	lbf	kg
ufs 6–12	6	1/4"	121	25×7,6×7×9×11	35×16×11×13×31	14×17	38,4	8640	12
ufs 8–21	6	1/4"	147,5	30×9,4×9×11×14,5	40×19×13×16×36,5	18,5×20	56,7	12740	21
	8	5/16"							
ufs 10-35	8	5/16"	168	35×11,6×11×13×17	45×21×14,5×18×40	21×22,5	90,7	20400	35
	10	3/8"							
ufs 13–60	10 12	3/8"	211.5	45×15.2×14.5×16.5×23	55×26×18×23×51.5	26.5×30	160,9	36200	60
	13	1/2"	211,5	40-10,2-14,0-10,0-20	55-20-10-25-51,5	20,5~50	100,5	50200	00
ufs 16-100	12 13 14 16	1/2" 5/8"	250	53×18,2×18×20×27	65×30,6×22×27×59	33×36	236,5	53200	100
ufs 20–160	14 16 18 20	5/8" 3/4"	309	65×23×22×26×34	-×38×26×32×72	40×40,5	321,5	72300	160
ufs 26-250	18 20 23 26	3/4" 1"	364	-×30×26×33×43	×48×32×40×77	48×56	474,8	106700	250

(*) - Tested by RINA (except UFS 34-360).

- Safe Working Load = 0.5 x Breaking Load

- One size bigger UFS can also be used with the same chain. Therefore one size bigger swivel should be selected for chain such as Grade 70 (G7)

- UFS selection should be based on the "Max. Anchor Weight". If the "Max. Anchor Weight" is not enough, one size bigger UFS should be selected.

- Custom swivel without the flipping nub could also made for symmetrical stockless anchors.

Note: Ultra Flip Swivel not recommended/compatible for use with sliding shank anchors (eg. sliding slot, rock slot, shackle slot...)